BLACKHAWK



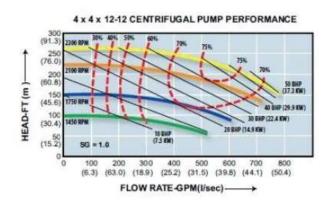
centrifugal pump

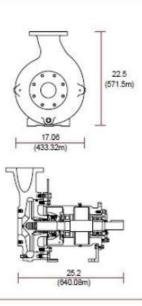


Three basic models to choose from:



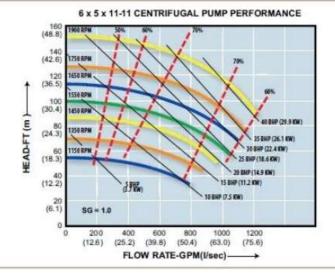
Model 350.205 Series 4" x 4" x 12" Up to 750 GPM and 250 Ft. Head.

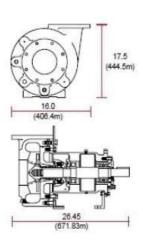






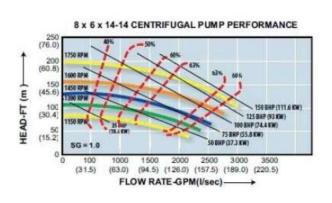
Model 350.1240 Series 6" x 5" x 11" Up to 1200 GPM and 150 Ft. Head.

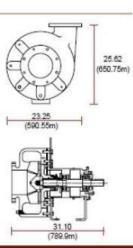






Model 350.202 Series 8" x 6" x 14" Up to 2700 GPM and 150 Ft. Head.





centrifugal pump

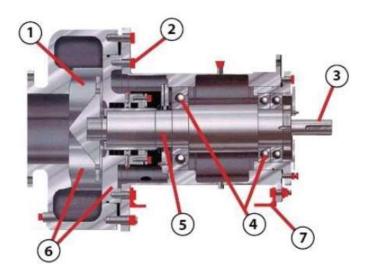
Standard Features:

- · Oil Lubricated Buna-N Lip Seals Shaft Seal
- Ceramic Coated Shaft Sleeve
- Hi -Torque 4340 Steel Shaft
- 100 BHP Frame Design
- O-ring Seals (no gaskets)
- Adjustable Casing and Impeller
- Heat Treated Ductile Iron Casing and Impeller (ASTM AS36, Grade 100-70-03)
- ANSI 150# Flanges
- Re-machineable Fluid End Parts (extending useful life of the pump up to three times)
- Built-in Hydraulic Adapter Flange



Design Features:

- 1. Open impeller with expeller vanes reduces stuffing box pressure.
- Both impeller and casing are adjustable allowing you to maintain maximum performance.
- The shaft's compact stout design holds shaft deflection to .001" at the stuffing box.
- 4. Heavy duty grease lube bearings for maximum service life.
- Hook type shaft sleeve with hard ceramic coat provides long seal life.
- The casing and stuffing box wear surfaces are hardened for abrasion resistance. Proven O-ring seal helps eliminate leaky messy gaskets.
- Reposition the discharge without removing the casing. Just reposition the removable pump feet. Avoids resetting impeller and casing clearances.



1.800.375.9470



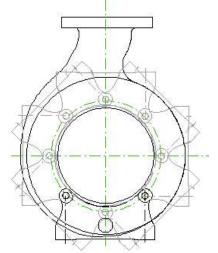




Changing Pump Discharge Orientation:

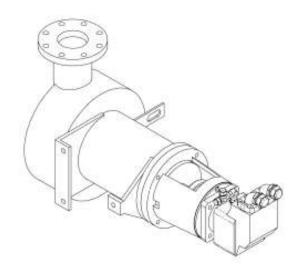
The pump discharge can be easily rotated in 45 degree increments to match piping. This is accomplished removing the mounting feet and moving them to a different position on the pump frame. This avoids removing the pump casing and having to reset impeller clearances. Front and rear feet can even be placed different positions if required.





Hydraulic Drive Adapter:

Installation of our optional hydraulic motor adapter can be easily done because of the integral mounting flange on the bearing housing.



Shaft Seal Arrangements:

The pump is available with a variety of shaft seals.

- Product lubricated Tungsten Carbide mechanical seal.
- Oil lubricated Tungsten Carbide mechanical seal with 2 oz. oil bottle.
- Optional stainless oil reservoir protects oil lubricated mechanical seal from dry running.
- Lip Seals pressurized oil or grease lubricated (Buna or Teflon)
- Graphite Packing

Special Coatings:

Special coatings are available for corrosive service.

- Halar (Impeller Only)
- Zpex (All Wet End Components)

Bearing Frame:

- Standard with grease lube bearing housing rated to 100 HP.
- Optional oil lubricated bearing frame.
- 8x6x14 size available with 300 HP bearing frame.

Complete Packages or Special Modifications Available:



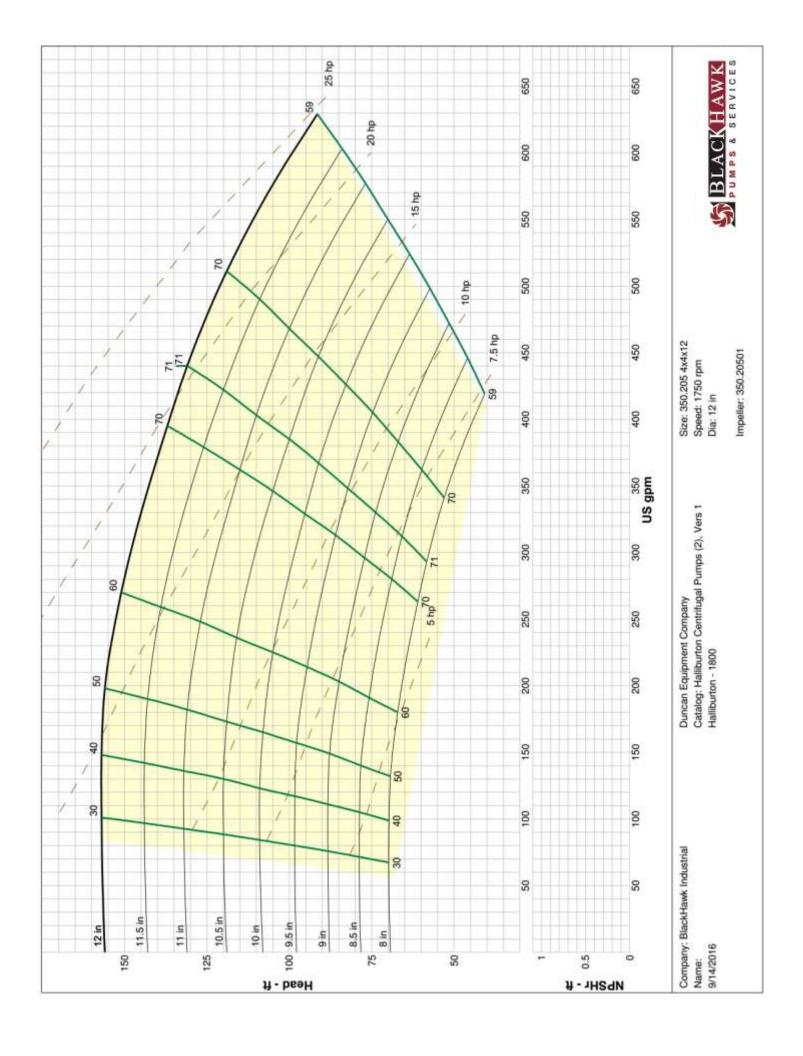
Cementing Pump w/ Speed Increasers and Lip Seal Lubrication System

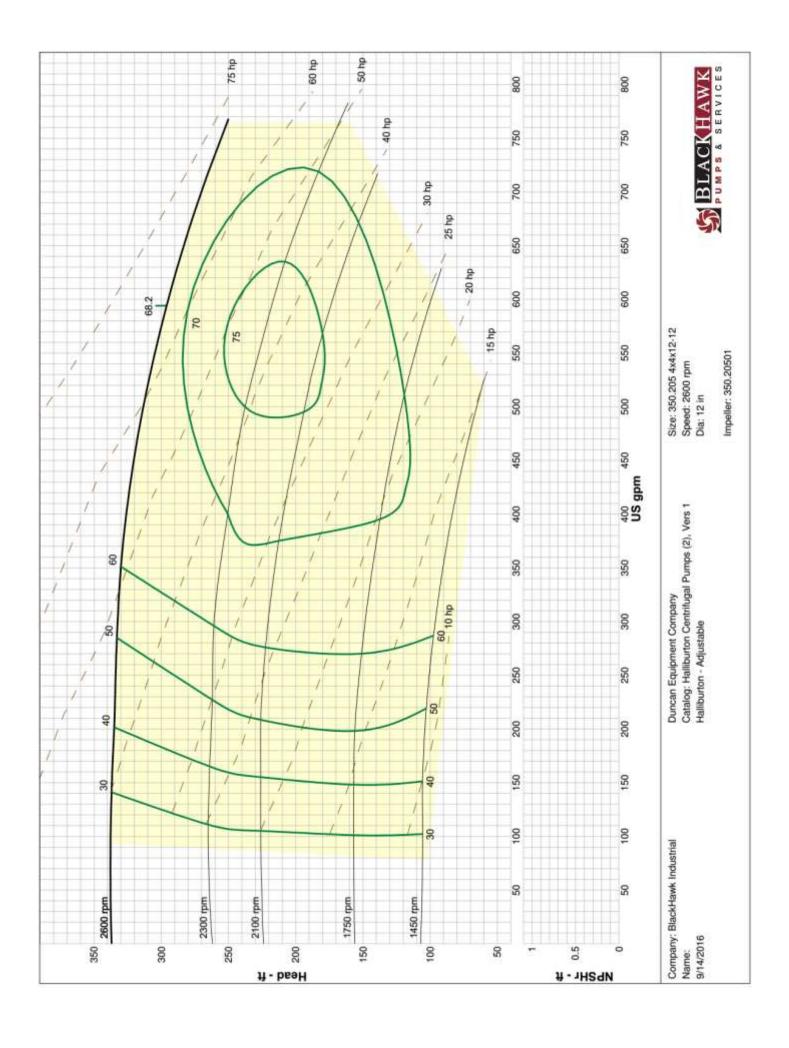


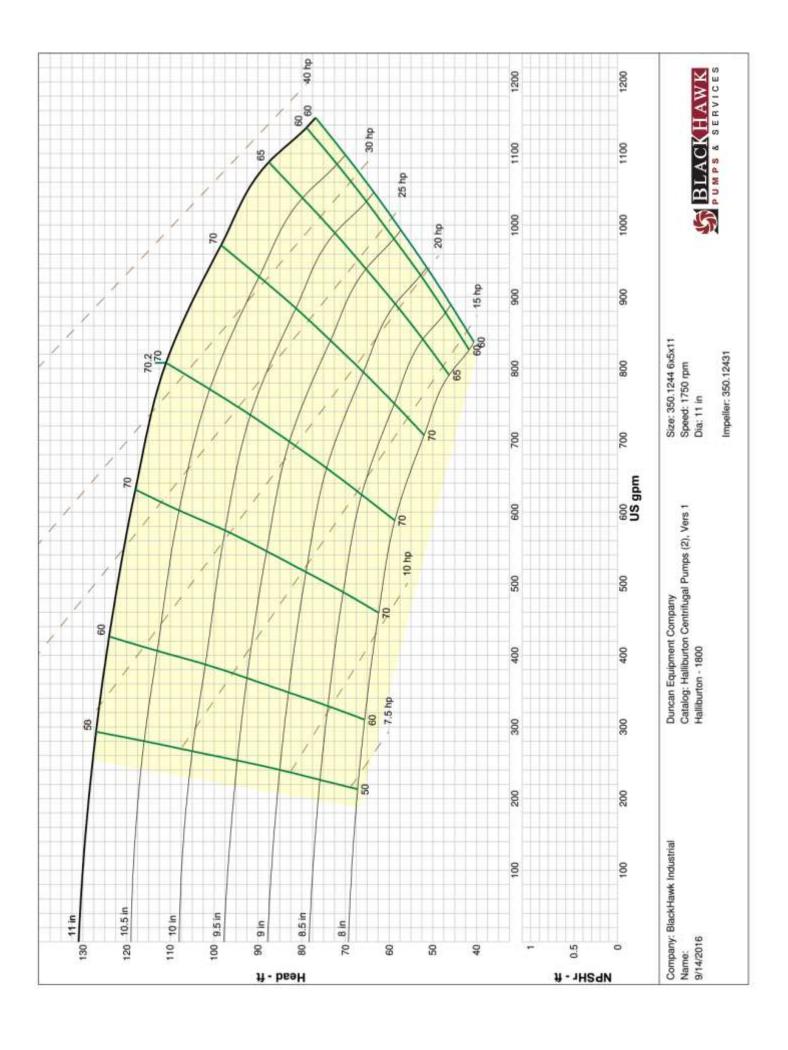
Truck Mounted Cementing Pump w/ Hydraulic Drive



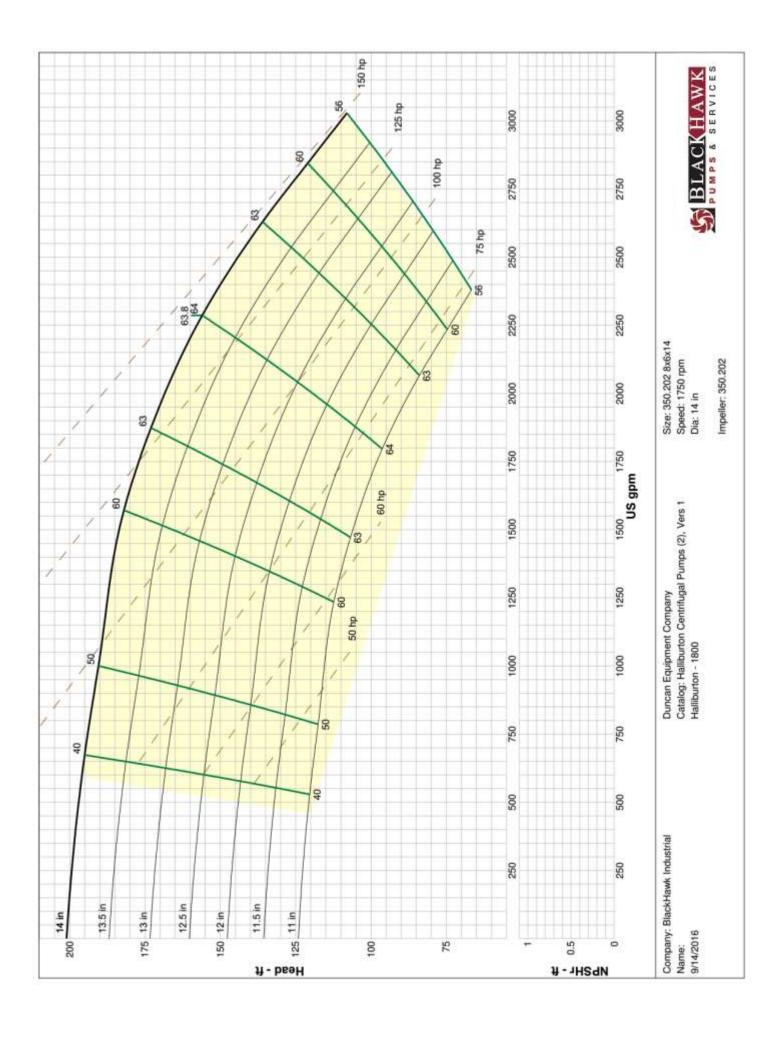
Cementing Unit Pump w/ IEC Motor and Oil Lube Mechanical Seal Lubrication System and Oil Lube Bearings

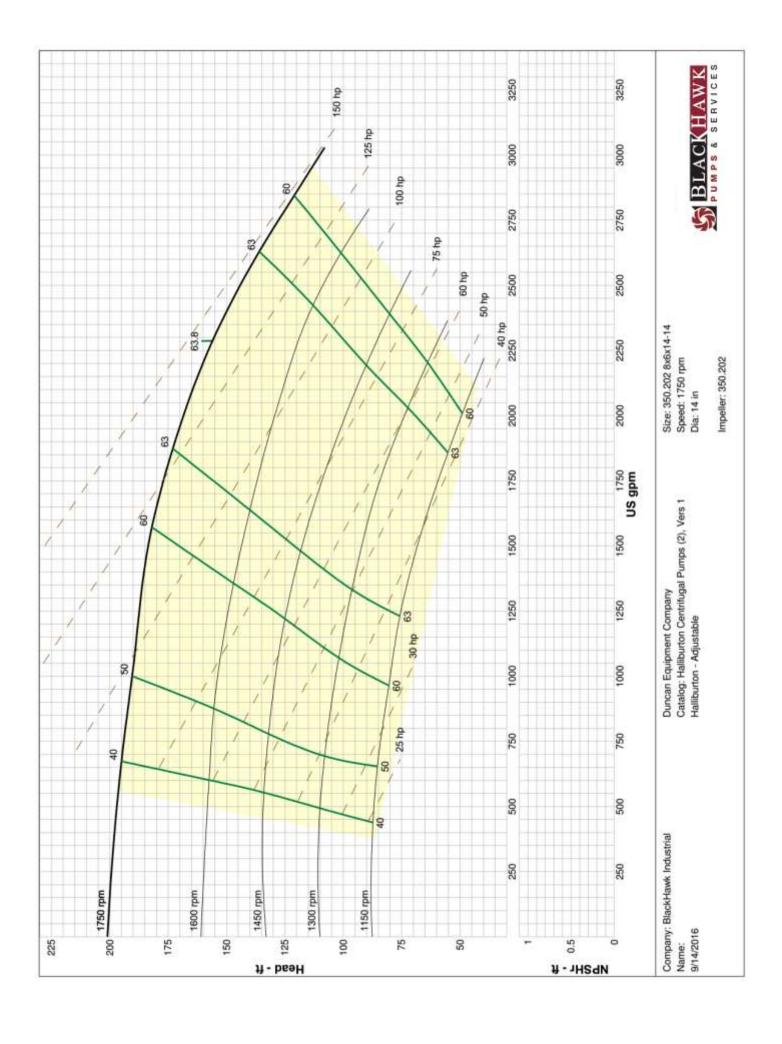


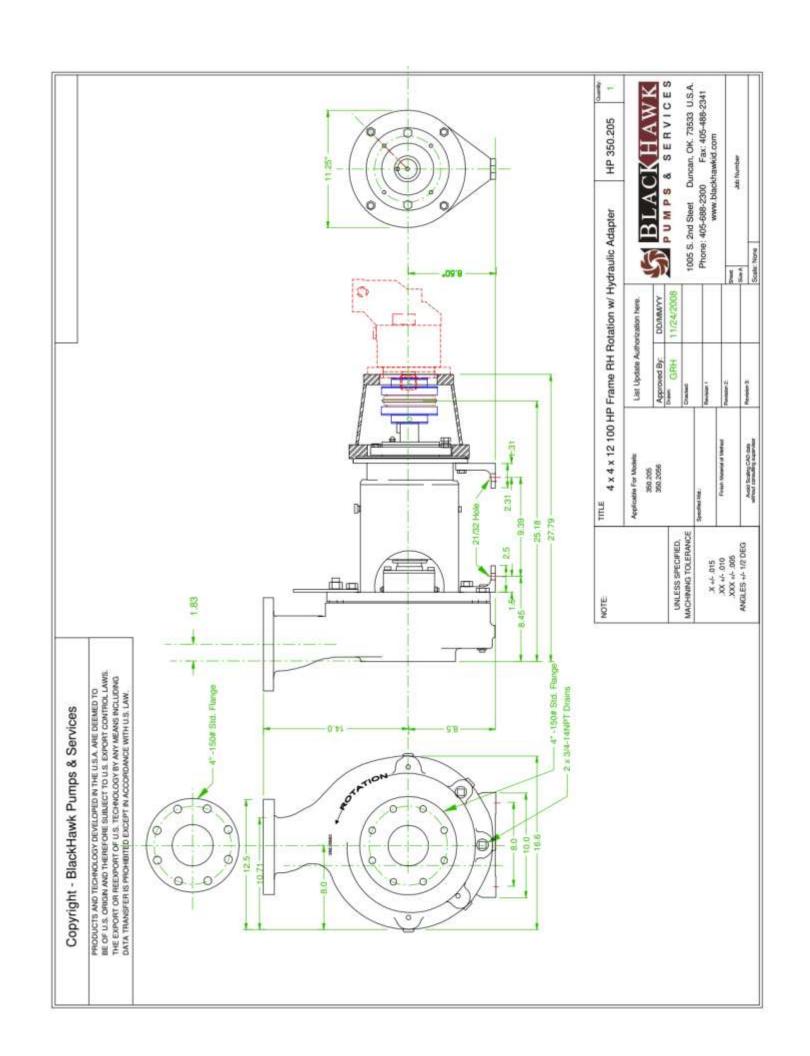


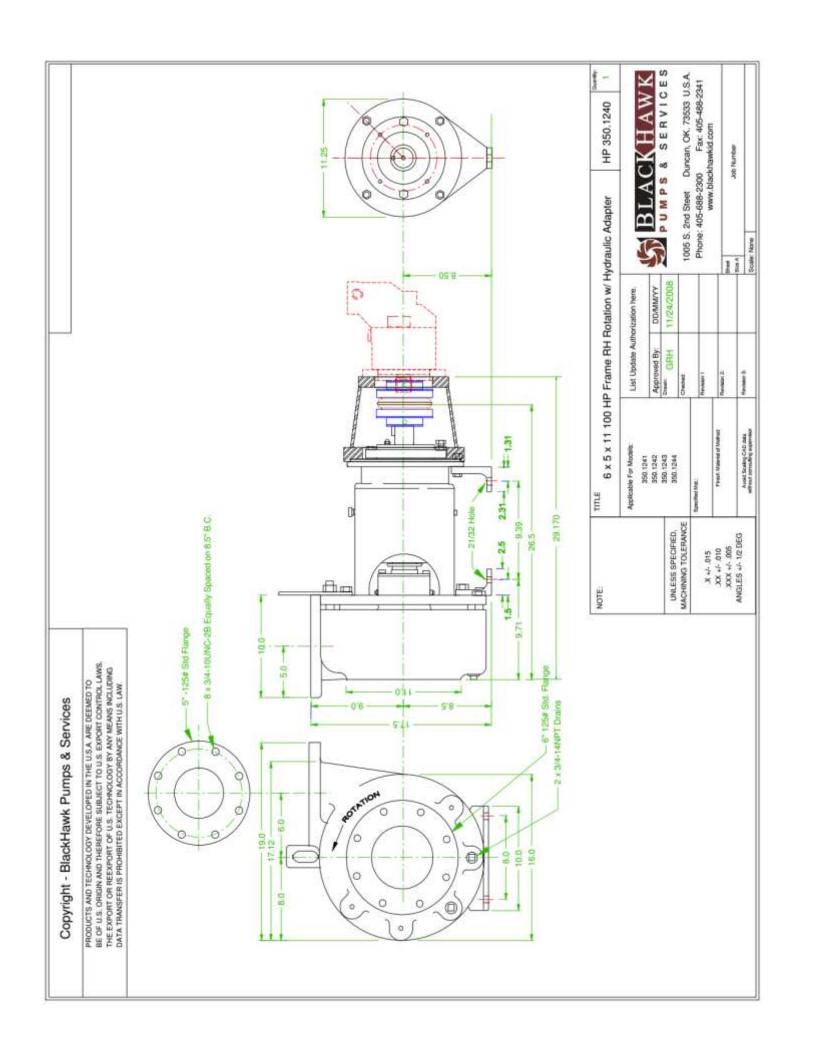


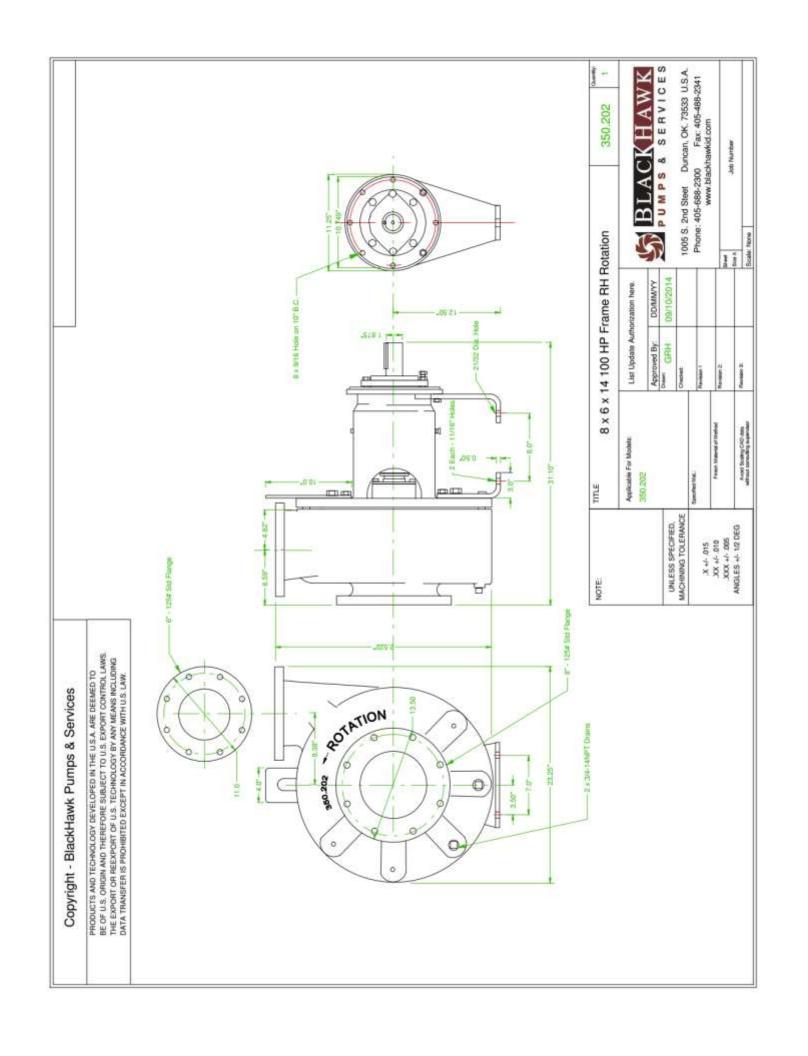


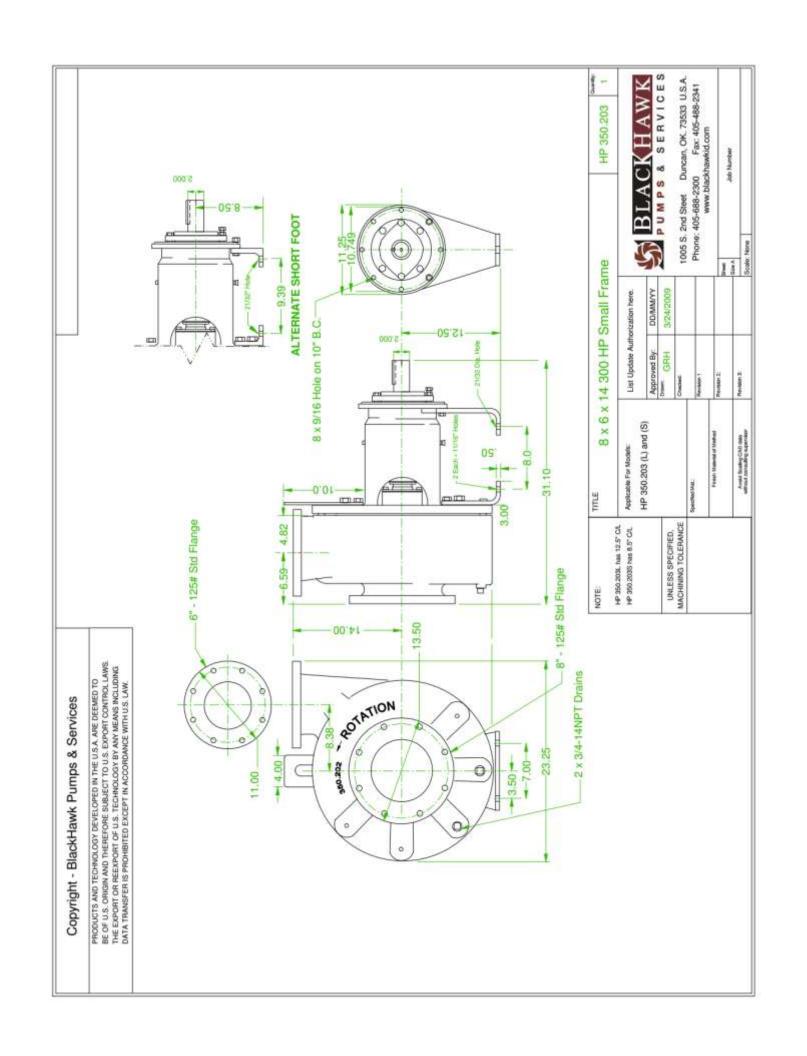














Available Options:

- Graphite Packing
- Mechanical seal
- Oil Lubricated Mechanical Seal
- Oil Lubricated Teflon Lip Seals
- Halar Coated Impeller
- Hydraulic Motor Adapter
- Electric & Engine Driven Units

Potential Applications:

Oilfield Service Applications

- Blending
- Cementing
- Fracturing
- Charge Pumps
- Drilling Mud

General Industrial

Waste Water Treatment

Sludge Slurry Applications

- Drilling Mud
- Sewage Sludge
- Lime
- Industrial Waste
- Hydromulch
- Sand & Silt Laden Water



88 South C Street Duncan, OK. 73533 USA

Ph: 800.375.9470 Fax: 580.255.6844

pumps@blackhawkid.com

www.BHID.com